doi:10.2489/jswc.71.5.396

Impact of conservation land management practices on soil microbial function in an agricultural watershed

H.L. Tyler, M.A. Locke, M.T. Moore, and R.W. Steinriede

Abstract: The USDA Conservation Reserve Program (CRP) involves removing agricultural land from production and replanting with native vegetation for the purpose of reducing agriculture's impact on the environment. In 2002, part of the Beasley Lake watershed in the Mississippi Delta was enrolled in CRP. In addition, areas between the lake and agricultural row crop (RC) fields were established as vegetative buffers (VB) to provide habitat for wildlife. Although the VB were established to improve wildlife habitat, an additional ecosystem service might include serving as an impediment to runoff from adjacent upland areas. The purpose of the current study was to assess the long-term impact of CRP, VB, and RC land management practices on the soil microbial community as an indicator of soil health. Soil samples were collected at two depths (0 to 5 and 5 to 15 cm [0 to 1.97 and 1.97 to 5.91 in]) from 12 sites within each land management (CRP,VB, and RC) area. Samples were assayed for soil enzyme activities (phosphatase, β -glucosidase, N-acetylglucosaminidase [NAGase], and fluorescein diacetate [FDA] hydrolysis) and microbial biomass. All enzyme activities were significantly higher in CRP and VB than in RC soils in the 0 to 5 cm depth. Microbial biomass in 0 to 5 cm soil was higher in CRP than in VB or RC areas. Significant correlations between microbial biomass carbon (C) and the activities of phosphatase ($R^2 = 0.514$; p < 0.0001), glucosidase $(R^2 = 0.434; p < 0.0001)$, and FDA $(R^2 = 0.371; p < 0.0001)$ were observed, indicating higher extracellular enzyme activities noted in CRP and VB relative to RC soil may be partially due to a larger soil microbial community, although other factors, such as substrate availability, also appear to play a role. The greater size and activity of microbial communities in CRP and VB indicate they are better equipped to process excess nutrients and pesticides and may be a contributing factor to the effectiveness of these conservation practices in reducing the impact of agricultural runoff on downstream bodies of water.

Key words: Conservation Reserve Program-microbial biomass-soil enzyme activity-vegetative buffers

Production of agricultural crops results in the application of pesticides and fertilizers that can be transported in runoff from fields to rivers and downstream bodies of water. Agrochemicals can have negative impacts on these downstream ecosystems, from eutrophication due to excess nutrients (Tilman 1999) to toxicity and developmental effects on aquatic life from pesticide exposure (Graymore et al. 2001; Chandler et al. 2004). Much attention has been given to reducing the impact of agricultural production on the environment, and a number of management practices have been suggested for reducing the amount of pollutants in agricultural runoff (Locke et al. 2010).

The Conservation Reserve Program (CRP) was established by the US Food Security Act of 1985 to protect erodible agricultural land from degradation. This program is administered by the USDA Farm Services Agency (USDA FSA) and involves removing land from crop production followed by replanting with native vegetation for the purpose of improving environmental quality. Implementation of CRP decreases flow velocity and increases infiltration of runoff and retention of water in soils, thereby reducing the volume of runoff and amounts

of sediment loss (Udawatta et al. 2006; Jiang et al. 2007; Cullum et al. 2010).

In 2004, USDA FSA established the conservation practice"Habitat Buffers for Upland Birds" (CP-33) under the Continuous CRP to provide habitat for upland birds by establishing native grass buffers along field margins. These buffers offer many of the same benefits of the CRP (Dabney et al. 2006). Vegetative buffers (VB) increase the infiltration of runoff in soil and decrease its velocity (Robinson et al. 1996). As a result, pollutants carried in runoff (suspended sediments, excess nutrients, and pesticides) are deposited in buffer soils, thereby acting as a filter for contaminants in runoff before exiting the watershed. Numerous studies have demonstrated the effectiveness of VB strips in decreasing the concentrations of nitrogen (N) species (Patty et al. 1997; Mendez et al. 1999; Lee et al. 2003); phosphorus (P) (Patty et al. 1997; Lee et al. 2003; Borin et al. 2004); and various pesticides, including atrazine (Patty et al. 1997; Arora et al. 2003), chlorpyrifos (Arora et al. 2003), dichlorprop-p (Klöppel et al. 1997), diflufenican (Patty et al. 1997), isoproturon (Klöppel et al. 1997; Patty et al. 1997), and metolachlor (Arora et al. 2003), in agricultural runoff.

An important factor to consider regarding management practices such as CRP and VB strips is the fate of agrochemicals once they have been deposited in soils (Staddon et al. 2001). Whether pollutants are sorbed to soil particles, taken up by plants, or broken down by microorganisms will impact the long-term efficacy of these land management practices at reducing downstream contamination. In the case of sorption to soil particles, more labile pollutants with weak to moderate soil sorption coefficients have lower retention rates in buffer soils and may be released downstream over time after successive runoff events (Arora et al. 2010). When taken up by plants, senescence of plant tissue may release these pollutants back into the environment (Kao et al. 2003; Kröger et al. 2007). However, when soil microor-

Heather L. Tyler is a microbiologist at the USDA Agricultural Research Service (ARS) Crop Productions Systems Research Unit in Stoneville, Mississippi. Martin A. Locke is the research leader, Matthew T. Moore is a research ecologist, and R. Wade Steinriede is a biologist at the USDA ARS Water Quality and Ecology Research Unit in Oxford, Mississippi.

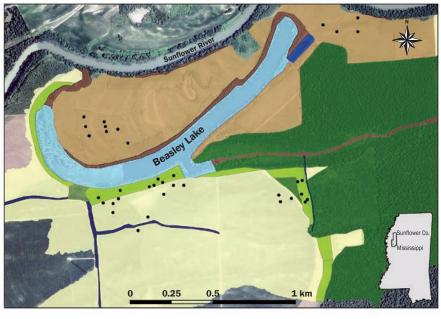
Figure 1

ganisms act on agrochemical pollutants, the risk of them being reintroduced into agricultural runoff and carried downstream is minimized since microbes can degrade pesticides (Zablotowicz et al. 1998) and convert N to gaseous forms through processes such as denitrification (Groffman et al. 1991). In addition, extracellular enzyme production by an active microbial community promotes decomposition of plant litter and nutrient cycling in soils (Sinsabaugh and Moorhead 1994; Burns et al. 2013).


The Beasley Lake watershed in Sunflower County, Mississippi, drains an area of approximately 625 ha (1,544 ac). This watershed was maintained under row crop (RC) production (primarily cotton [Gossypium hirsutum L.] and soybean [Glycine max. L.]). In the spring of 2003, 113 ha (279 ac) was converted to CRP by planting with eastern cottonwood (Populus deltoids), oak (Quercus sp.), and hickory (Carya sp.). In 2006, 4 to 5 ha (10 to 12 ac) areas adjacent to agricultural RC fields on the southern side of the lake were established as VB to provide habitat for wildlife (Locke et al. 2008). Although the vegetative buffers were established to improve wildlife habitat, an additional ecosystem service might include serving as an impediment to runoff from adjacent upland areas. Following implementation of these and other management practices, improvements in the water quality of Beasley Lake were observed (Locke et al. 2008). Therefore, the purpose of the current study was to assess the long-term impact of these land management practices on the soil microbial communities in the Beasley Lake watershed as an indicator of soil health, looking at parameters linked to nutrient mineralization and hydrolytic activity as indicators of remediation potential for pollutants commonly found in agricultural runoff.

Materials and Methods

Sampling Sites and Sample Collection. Twelve sites were selected under each land management practice in the Beasley Lake watershed: Conservation Reserve Program (CRP), VB strips, and RC fields that had been planted in soybean the previous year (figure 1). Sampling sites within each land management practice were selected to equally represent silty loam and clay soil textures using previous soil surveys of the watershed (Locke et al. 2008; Soil Survey Staff 2012). Within each land management area, soil samples were collected from the following soil classifications: six sites from Map of Beasley Lake watershed showing sampling sites (black dots) within row cropped (yellow), vegetative buffer (bright green), and Conservation Reserve Program (CRP) (light brown) areas. Sampling site locations were selected based on previous soil surveys of the area.



Beasley Lake Watershed, Sunflower County, Mississippi Legend



fine-silty, mixed, thermic Typic Endoaqualfs; three sites from very-fine, smectitic, thermic Alic Dystraquerts; and three sites from veryfine, smectitic, thermic Vertic Epiaquepts. In April of 2012, soil samples were collected at two depths (0 to 5 and 5 to 15 cm [0 to 1.97 and 1.97 to 5.91 in]) from each of the 36 sites using a 5 cm diameter soil probe. For each site, six replicate cores were combined and mixed to produce a composite sample for each site and depth. Soil samples were passed through a 0.8 mm (0.03 in) sieve and stored field moist at 4°C (39.2°F) until further processing and analysis.

Enzymatic Activity. All samples were assayed for phosphatase, β -glucosidase, and N-acetylglucosaminidase (NAGase) in a 96-well plate format using para-nitrophenol (pNP)-linked assays as described previously (Jackson et al. 2013). Fluorescein diacetate (FDA) hydrolysis was assayed using a protocol modified from Schnürer and Rosswall (1982). Briefly, 4 g (0.14 oz) of soil was transferred into 50 mL (1.69 oz) polypropylene centrifuge tubes and 15 mL (0.5 oz) of 50 mM sodium phosphate buffer (pH 7.6) was added. Triplicate tubes from each sample were treated with 250 μ L of FDA stock solution (2 mg mL⁻¹ in acetone), vortexed, and incubated at 30°C (86°F) for one hour with shaking. Non-FDA controls were included for each sample. Reactions were stopped by the addition of 15 mL acetone, shaken for an additional 3 to 5 minutes, and centrifuged at 8,000 rpm for 10 minutes. Absorbance of supernatants was measured at 490 nm, and concentration was calculated by comparison to a standard curve.

Microbial Biomass and Soil Organic Matter. Microbial biomass was determined using the chloroform fumigation extraction method (Horwath and Paul 1994). Briefly, 24 g (0.84 oz) fresh weight of chloroform fumigated and unfumigated subsamples from each site and depth were extracted with 100 mL (3.4 oz) of 0.5 M potassium sulfate (K_2SO_4) for one hour with shaking. Extracts were gravity filtered through #1 Whatman Table 1

(1)

filter paper (GE Healthcare, Pittsburgh, Pennsylvania), then divided into two 50 mL (1.69 oz) aliquots, one for determination of total C on an Apollo 9000 Combination TOC Analyzer (Teledyne Tekmar, Mason, Ohio) and another for determination of Total Kjeldahl N as described by Moore et al. (2010). Microbial biomass C (MBC) and microbial biomass N (MBN) were calculated using the following equations:

$$MBC = E_c \div k_{rc}$$
, and

$$MBN = E_N \div k_{EN}, \qquad (2)$$

where $E_{\rm C}$ and $E_{\rm N}$ are the difference in C and N between chloroform fumigated and unfumigated subsamples, and $k_{\rm EC}$ and $k_{\rm EN}$ are constants estimated at 0.35 and 0.68, respectively (Horwath and Paul 1994). Soil organic matter (SOM) was determined by ashing oven dried soils at 500°C (932°C) for two hours and reported as the percentage of dry matter burned off by ashing.

Statistics. Analyses on enzyme activities and microbial biomass were performed in JMP version 11.2.0. (SAS Institute Inc., Cary, North Carolina). Two-way analysis of variance (ANOVA) was conducted to determine effects of land management type (RC, VB, or CRP) and depth (0 to 5 and 5 to 15 cm [0 to 1.97 and 1.97 to 5.91 in]) on enzyme activities and microbial biomass. Correlations between enzyme activity and MBC, MBN, and SOM were determined by linear regression. All analyses were assessed at an α of 0.05.

Results and Discussion

The CRP and VB land management practices are employed for the improvement of environmental quality and wildlife habitat. When land is taken out of RC production and put under CRP, microbial biomass and other biological indicators show greater and more rapid improvement than other soil quality parameters (Karlen et al. 1998, 1999). Therefore, the current study investigated soil microbial characteristics of RC fields as compared to land under CRP and VB, nine and six years, respectively, after conversion from agricultural production. Generally, both enzyme activities and MBC were higher and more variable at the 0 to 5 cm (0 to 1.97 in) depth in CRP, VB, and RC soils. These observations are in agreement with Follett et al. (2001), who reported effects of CRP are most evident in 0 to 5

Soil moisture, soil organic matter (SOM), microbial biomass carbon (MBC), and microbial biomass nitrogen (MBN) in 0 to 5 and 5 to 15 cm soils under row crop (RC), vegetative buffer (VB), and Conservation Reserve Program (CRP) land management practices.

Depth (cm)	Land management	Soil moisture (%)	SOM (%)	MBC (mg C kg soil ⁻¹)	MBN (mg N kg soil⁻¹)
0 to 5					
	RC	14.7 ± 0.4a	4.1 ± 0.3a	199.4 ± 36.9a	9.1 ± 2.0a
	VB	18.9 ± 1.0b	4.3 ± 0.3a	443.4 ± 30.5b	16.7 ± 3.3a
	CRP	20.7 ± 0.8b	6.5 ± 0.4b	623.6 ± 26.8c	37.4 ± 5.2b
5 to 15					
	RC	19.2 ± 0.5b	3.2 ± 0.2c	153.1 ± 36.0a	11.8 ± 1.5a
	VB	17.9 ± 0.5b	3.1 ± 0.2c	234.2 ± 21.1a	17.5 ± 0.9a
	CRP	20.4 ± 0.8b	4.6 ± 0.2a	213.8 ± 23.4a	18.7 ± 2.2a

Notes: Values presented are the mean \pm standard error (n = 12). Statistical differences were determined by two-way ANOVA and are denoted by different letters ($\alpha = 0.05$).

cm surface soils. Purakayastha et al. (2009) also found 0 to 5 cm soils contained higher levels of MBC than deeper 5 to 10 cm (1.97 to 3.94 in) soils.

MBC differed among all three land management practices at the 0 to 5 cm depth (table 1), with levels in both VB and CRP being significantly higher than RC soils (p < 0.0001). MBC was also greater in CRP than in VB soils (p = 0.0008). Conversion of agricultural fields to CRP has been shown to significantly increase the levels of MBC in soils (Karlen et al. 1999; Acosta-Martínez et al. 2008; Purakayastha et al. 2009; Follett et al. 2015). Most of the these studies were conducted in the northwestern and central regions of the United States, including the Great Plains, Corn Belt, Northern Plains, and Columbia Plateau. The current study demonstrates this increase of MBC in CRP also occurs in Mississippi Delta soils where the average daily temperature is 15.5°C (59.9°F) and the average annual rainfall is 127 cm (50 in). The magnitude of this increase (<200%) is also similar to other studies finding close to 200% and 175% more MBC in CRP relative to RC soils (Karlen et al. 1999; Acosta-Martínez et al. 2008). Purakayastha et al. (2009) found CRP land had only 40% more MBC than conventionally tilled land in surface 0 to 5 cm soils. The difference in the extent of MBC recovery in CRP lands between these studies may be due to differences in vegetation (brome grass in the Purakayastha et al. [2009] compared to hardwood trees in the current study). While fewer studies have looked at the levels of MBC in VB soils, Reungsang et al. (2001) found MBC in a five-year-old switchgrass (Panicum virgatum L.) buffer was greater than

an adjacent corn (*Zea mays* L.)–soybean field in the top 15 cm (5.91 in) of soil.

MBN was significantly higher in 0 to 5 cm (0 to 1.97 in) CRP soil than either VB or RC soil (table 1; $p \le 0.0003$). When compared to RC soils, MBN in CRP was 300% higher, which corresponds with other studies reporting the amount of MBN in CRP surface soils was more than triple the amount found under continuous cotton (Acosta-Martínez et al. 2008). Neither MBC nor MBN differed significantly between CRP, VB, or RC in the 5 to 15 cm (1.97 to 5.91 in) soils (table 1), which is in agreement with Purakayastha et al. (2009), who observed MBC in deeper soils was less impacted by land management type. Taken together, the higher levels of MBC and MBN in VB and CRP compared to row cropped land demonstrates that implementation of these conservation practices in the Beasley Lake watershed has increased the number of microbial cells in soil. Such an increase in the level of soil microorganisms is likely to enhance the potential for VB and CRP lands to mitigate agricultural pollutants deposited in these soils.

Previous research demonstrated microbial activity in VB soils is higher than adjacent fields, displaying elevated carbon dioxide (CO_2) evolution and pesticide degradation (Benoit et al. 1999; Staddon et al. 2001). In addition, higher functional diversity of soil enzymes linked to nutrient cycling may contribute to lowering nonpoint source pollution in the form of nutrients from row cropped lands (Udawatta et al. 2009). Therefore, several soil enzymes were evaluated to determine how land management practices in the current study impact functional activities and provide insight on the mitigation potential of these soils.

Phosphatase activity was highest in CRP soils at both depths ($p \leq 0.0007$), while VB was only greater than RC in the 0 to 5 cm (0 to 1.97 in) soils (p < 0.0001; figure 2a). Phosphatase activity in soils is regulated by inorganic P availability, where there is an inverse relationship between phosphate (PO₄) concentrations and phosphatase activity (Olander and Vitousek 2000; Nannipieri et al. 2011), which suggests that the higher activity in CRP and VB compared to RC soils might be due to lower concentrations of inorganic P in these soils. Since phosphatase mineralizes organic PO, forms from soil (Turner et al. 2002), higher activities observed in CRP and VB soils demonstrate they have a greater capacity for mineralizing organic PO4 to inorganic forms, making it more bioavailable for plant uptake. β -glucosidase activity in both VB and CRP was significantly higher than in RC 0 to 5 cm (0 to 1.97 in) soils ($p \le 0.0075$; figure 2b). In addition, the activity in CRP was higher than RC or VB soils at both depths analyzed ($p \leq$ 0.0191). Glucosidase is a good overall indicator of soil quality as well as a soil's ability to break down plant material (Stott et al. 2010). Thus, the higher β -glucosidase levels observed here indicate the quality of CRP and VB soils have improved relative to RC soils, and that VB and CRP soils have a greater ability to promote C cycling and processing of nutrients released from senescent plant tissues in these lands.

NAGase activity was also significantly higher in VB than RC surface 0 to 5 cm (0 to 1.97 in) soils (p = 0.0002), while activity in CRP was greater than RC at both depths ($p \le 0.0001$; figure 2c). The RC field in the current study had been planted with soybeans and did not receive N fertilization. However, studies indicate 10% of soybean N can be released in root leachates during soybean growth, with the majority of this N in organic forms (Brophy and Heichel 1989). Given that NAGase has been demonstrated to be a good index for N mineralization in soils (Ekenler and Tabatabai 2004; Tabatabai et al. 2010), the higher levels of this enzyme in VB soils indicate they are better equipped to process any organic N species deposited in soils by runoff.

In contrast to the activities of enzymes linked to nutrient mineralization, FDA hydrolysis in VB 0 to 5 cm (0 to 1.97 in) soils was significantly higher than in CRP soils (p = 0.0024), while both VB and CRP activities were greater than those observed in RC soils ($p \le 0.0004$; figure 2d). FDA hydrolysis is considered a measure of overall hydrolytic activity, including the activities of esterases, lipases, and proteases from soil bacteria (Schnürer and Rosswall 1982). In addition, Zablotowicz et al. (2000) found FDA hydrolysis was strongly correlated with the esterification of the herbicide fenoxapropethyl, the first step in its breakdown. Therefore, higher FDA activities in VB and CRP indicate they may be better equipped to degrade fenoxapropethyl and related compounds. Given that plant root exudates can influence microbial communities in soil (Haichar et al. 2008), the higher FDA activities in VB and CRP are likely due to the presence of vegetation throughout the entire year, while RC fields lay fallow for six to seven months.

Similar to the results of the current study, the activities of B-glucosidase, glucosaminadase, and FDA hydrolysis were all higher in grassy buffers than in RC fields in an agricultural watershed in Missouri (Udawatta et al. 2009). In addition, a previous study conducted in the Beasley Lake watershed found phosphatase activity in VB strips were almost 1.9 times greater than an adjacent, unvegetated field, while FDA hydrolysis was 3.8 times higher (Staddon et al. 2001). Results of the current study also found VB phosphatase and FDA activities were greater than RC fields, but to a lesser extent, likely due to the difference in sampling depth (0 to 2 cm [0 to 0.79 in] in Staddon et al. [2001] compared to 0 to 5 and 5 to 15 cm [0 to 1.97 and 1.97 to 5.91 in] in the current study).

In order to investigate if the size of the microbial community influenced enzyme activities in the Beasley watershed, linear regression analyses were conducted. These regressions revealed significant correlations between MBC and the activities of phosphatase ($R^2 = 0.514$; p < 0.0001; figure 3a), β -glucosidase ($R^2 = 0.434$; p < 0.0001; figure 3b), and FDA ($R^2 = 0.371$; p < 0.0001; figure 3d). Correlations between MBC and NAGase (figure 3c) and all enzyme activities and MBN were also significant (table 2), but to a lower extent, with R^2 values not exceeding 0.275. The lower R^2 value between MBC and NAGase appears to be driven by three samples from the 5 to 15 cm (1.97 to 5.91 in) CRP soils with high activity, but low microbial biomass compared to other samples (figure 3c). Five data points in the MBC versus FDA regression, all from 0 to 5 cm (0 to 1.97 in) VB soils (figure 3d), also fell outside of the linear trend observed. One potential explanation for these outliers is that the samples might contain a higher proportion of fumigation resistant members of the microbial community. For example, Ingham and Horton (1987) reported that chloroform fumigation only reduced fungal cells in soil by 9% to 59% and bacterial cells in soil by 50% to 99%. Therefore, the microbial community in these soils may have a higher proportion of fungi compared to other samples, or members of the bacterial community that are resistant to fumigation. This observation highlights the need for future studies examining microbial community composition in the Beasley Lake watershed.

While microbial biomass and enzyme activities can be correlated with each other, this is not always the case and the relationship can vary under different soils and environmental conditions (Nannipieri et al. 2002). Given the significant correlations of MBC with several of the enzyme activities investigated in the current study, it is likely the higher activities noted in CRP and VB relative to RC soil is partially due to a greater microbial biomass. However, since the R^2 values are not higher than approximately 0.5, other factors, such as substrate availability and SOM content (Sinsabaugh et al. 2008), are also likely to play a role in the higher enzyme activities observed in VB and CRP soils. Phosphatase, β-glucosidase, and NAGase activities had higher R^2 values when compared to SOM than MBC or MBN (table 2). Given that these enzymes are involved in nutrient cycling of organic matter, their significant correlations with SOM indicate substrate availability also contributes to their higher activities in VB and CRP soils.

Most studies examining vegetative buffers look at soil enzyme activities, but not microbial biomass, while studies examining the microbial communities in CRP soil measure microbial biomass, but not enzymes. To the authors' knowledge, the current study is one of the few to report both microbial biomass and soil enzyme activities and compare them between CRP and buffer lands. In the current study, microbial biomass and enzyme activities (with the exception of FDA hydrolysis) in CRP land were higher than in VB (figure 2). One possible reason for the higher activities in CRP compared to VB is the greater length of time that CRP has been

Figure 2

Activities of (a) phosphatase, (b) β -glucosidase, (c) N-acetylglucosaminidase (NAGase), and (d) fluorescein diacetate (FDA) hydrolysis in soils from Conservation Reserve Program (CRP), vegetative buffer (VB), and row cropped (RC) lands reported as nmole of substrate consumed per hour per gram dry weight soil. Soils were collected from o to 5 cm (open bar) and 5 to 15 cm (closed bar) depths. Values represent mean ± standard error (n = 12). Statistically significant differences were determined by two-way ANOVA and are denoted by different letters.

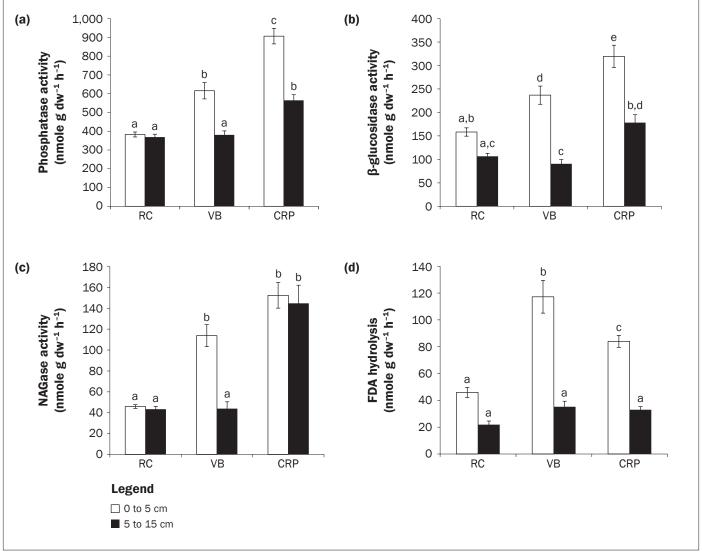


Table 2

Statistics from linear regressions of phosphatase, β -glucosidase , N-acetylglucosaminidase (NAGase), and fluorescein diacetate (FDA) hydrolysis to microbial biomass carbon (MBC), microbial biomass nitrogen (MBN), and soil organic matter (SOM).

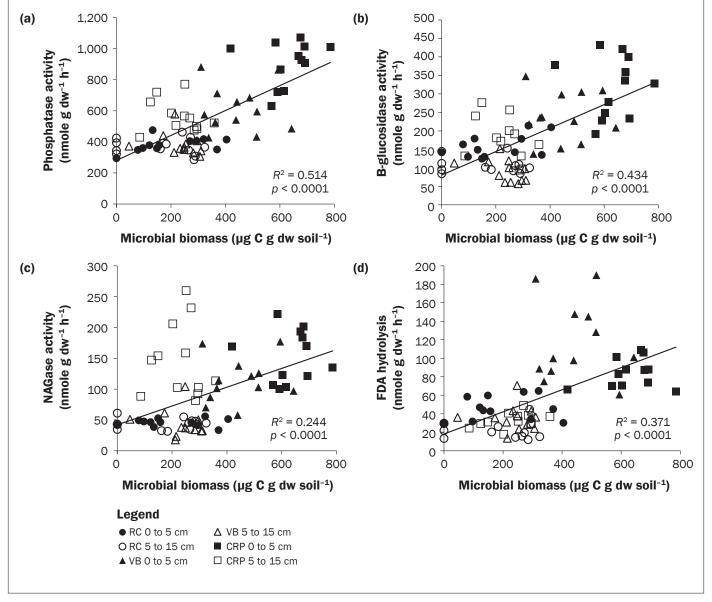
Enzyme	MBC	MBN	SOM
β-glucosidase	0.434	0.245	0.517
NAGase	0.244	0.193	0.366
Phosphatase	0.514	0.275	0.566
FDA hydrolysis	0.371	0.105	0.143

Notes: All values are R^2 statistics from linear regressions. All regressions were significant with p < 0.01.

established in the Beasley Lake watershed compared to the vegetated buffers. Research has demonstrated that the length of time a conservation practice has been in place can have a greater impact on soil quality than the type of practice. For example, Purakayastha et al. (2009) found crop land maintained under no till conditions for 28 years displayed greater MBC, total soil N, and N mineralization than land that had been under CRP for 11 years. Several other studies have noted that soil quality parameters measured in land under long-term CRP are still less than the level observed in native grasslands that have been undisturbed by agricultural production. Amelung et al. (2001) found

Figure 3

Plots of microbial biomass carbon (C) versus (a) phosphatase, (b) β -glucosidase, (c) N-acetylglucosaminidase (NAGase), and (d) fluorescein diacetate (FDA) hydrolysis in soils from Conservation Reserve Program (CRP; square), vegetative buffer (VB; triangle), and row cropped (RC; circle) lands collected from the o to 5 cm (closed symbol) and 5 to 15 cm (open symbol) depths. Values represent mean ± standard error (n = 12). Best fit lines and R^2 values calculated by linear regression.



that after eight years under CRP, levels of SOM had only recovered by 20% compared to native grasslands. While land under CRP for ten years had significantly higher microbial biomass relative to soil from land newly enrolled in the program, this amount of time was not long enough for microbial biomass to recover to levels found in native prairies (Baer et al. 2000). In the Great Plains, a study spanning 14 different sampling sites found soil microbial biomass in agricultural land converted to CRP for 5 to 10 years was still not as high as native prairies (Follett et al. 2015). These results demonstrate that recovery of agricultural land back to native conditions after implementation of CRP is still a slow process.

Summary and Conclusions

Several studies have reported the impact of CRP on soil microbial characteristics. However, vegetation planted when establishing CRP will vary by region depending on native flora. To the authors' knowledge, the current study is the first to look at microbial communities under long-term CRP in the Mississippi Delta region. Many papers reporting the microbiological quality and soil quality of CRP lands do so in comparison to cropped fields under different tillage and irrigations practices, while very few look at them in comparison to buffer strips. The current study provides a unique perspective comparing both CRP and VB soils to RC lands, as well as to each other, demonstrating these practices do help restore soil quality. With soils that possess a larger microbial community and higher enzyme activities linked to C, N, and P cycling (glucosidase, NAGase, and phosphatase) and hydrolytic activity (FDA hydrolysis), lands maintained under these conservation practices are more capable of minimizing the impact of agricultural runoff on downstream ecosystems in the Mississippi Delta region.

References

- Acosta-Martínez, V., S. Dowd, Y. Sun, and V. Allen. 2008. Tag-encoded pyrosequencing analysis of bacterial diversity in a single soil type as affected by management and land use. Soil Biology and Biochemistry 40(11):2762–2770.
- Amelung, W., J.M. Kimble, S. Samson-Liebig, and R.F. Follett. 2001. Restoration of microbial residues in soils of the conservation reserve program. Soil Science Society of America Journal 65(6):1704–1709.
- Arora, K., S.K. Mickelson, and J.L. Baker. 2003. Effectiveness of vegetated buffer strips in reducing pesticide transport in simulated runoff. Transactions of the American Society of Agricultural Engineers 46(3):635-644.
- Arora, K., S.K. Mickelson, M.J. Helmers, and J.L. Baker. 2010. Review of pesticide retention processes occurring in buffer strips receiving agricultural runoff. Journal of the American Water Resources Association 46(3):618–647.
- Baer, S.G., C.W. Rice, and J.M. Blair. 2000. Assessment of soil quality in fields with short and long term enrollment in the CRP. Journal of Soil and Water Conservation 55(2):142-146.
- Benoit, P., E. Barriuso, Ph. Vidon, and B. Réal. 1999. Isoproturon sorption and degradation in a soil from grassed buffer strip. Journal of Environmental Quality 28(1):121-129.
- Borin, M., E. Bigon, G. Zanin, and L. Fava. 2004. Performance of a narrow buffer strip in abating agricultural pollutants in the shallow subsurface water flux. Environmental Pollution 131(2):313–321.
- Brophy, L.S., and G.H. Heichel. 1989. Nitrogen release from roots of alfalfa and soybean grown in sand culture. Plant and Soil 116(1):77–84.
- Burns, R.G., J.L. DeForest, J. Marxsen, R.L. Sinsabaugh, M.E. Stromberger, M.D. Wallenstein, M.N. Weintraub, and A. Zoppini. 2013. Soil enzymes in a changing environment: Current knowledge and future directions. Soil Biology and Biochemistry 58:216–234.
- Chandler, G.T., T.L. Cary, A.C. Bejarano, J. Pender, and J.L. Ferry. 2004. Population consequences of fipronil and degradates to copepods at field concentrations: An integration of life cycle testing with Leslie matrix population modeling. Environmental Science and Technology 38(23):6407-6414.
- Cullum, R.F., M.A. Locke, and S.S. Knight. 2010. Effects of conservation reserve program on runoff and lake water quality in an oxbow lake watershed. Journal of

International Environmental Application and Science 5:318-328.

- Dabney, S.M., M.T. Moore, and M.A. Locke. 2006. Integrated management of in-field, edge-of-field, and after-field buffers. Journal of the American Water Resources Association 42(1):15–24.
- Ekenler, M., and M.A. Tabatabai. 2004. β-glucosaminidase activity as an index of nitrogen mineralization in soils. Communications in Soil Science and Plant Analysis 35(7-8):1081-1094.
- Follett, R.F., S.E. Samson-Liebig, J.M. Kimble, and E.G. Pruessner. 2001. Carbon sequestration under the Conservation Reserve Program in the historic grassland soils of the United States of America. *In* Soil carbon sequestration and the greenhouse effect, SSSA Special Publication 57, ed. R. Lal, 27-40. Madison, WI: Soil Science Society of America.
- Follett, R.E, C.E. Stewart, E.G. Pruessner, and J.M. Kimble. 2015. Great plains climate and land-use effects on soil organic carbon. Soil Science Society of America Journal 79(1):261-271.
- Graymore, M., F. Stagnitti, and G. Allinson. 2001. Impacts of atrazine in aquatic ecosystems. Environment International 26(7–8):483-495.
- Groffinan, P.M., E.A. Axelrod, J.L. Lemunyon, and W.M. Sullivan. 1991. Denitrification in grass and forest vegetated filter strips. Journal of Environmental Quality 20(3):671-674.
- Haichar, Ee.Z., C. Marol, O. Berge, J.I. Rangel-Castro, J.I. Prosser, J. Balesdent, T. Heulin, and W. Achouak. 2008. Plant host habitat and root exudates shape soil bacterial community structure. International Society for Microbial Ecology (ISME) Journal 2(12):1221-1230.
- Horwath, W.R., and E.A. Paul. 1994. Microbial Biomass. In Methods of Soil Analysis: Part 2—Microbiological and Biochemical Properties, eds. P.S. Bottomley, J.S. Angle, and R.W. Weaver, 753-773. Madison, WI: Soil Science Society of America.
- Ingham, E.R., and K.A. Horton. 1987. Bacterial, fungal and protozoan responses to chloroform fumigation in stored soil. Soil Biology and Biochemistry 19:545-550.
- Jackson, C.R., H.L. Tyler, and J.J. Millar. 2013. Determination of microbial extracellular enzyme activity in waters, soils, and sediments using high throughput microplate assays. Journal of Visualized Experiments 80:e50399.
- Jiang, P., S.H. Anderson, N.R. Kitchen, E.J. Sadler, and K.A. Sudduth. 2007. Landscape and conservation management effects on hydraulic properties of a claypan-soil toposequence. Soil Science Society of America Journal 71(3):803-811.
- Kao, J.T., J.E. Titus, and W.-X. Zhu. 2003. Differential nitrogen and phosphorus retention by five wetland plant species. Wetlands 23(4):979–987.
- Karlen, D.L., J.C. Gardner, and M.J. Rosek. 1998. A soil quality framework for evaluating the impact of CRP. Journal of Production Agriculture 11(1):56-60.

- Karlen, D.L., M.J. Rosek, J.C. Gardner, D.L. Allan, M.J. Alms, D.F. Bezdicek, M. Flock, D.R. Huggins, B.S. Miller, and M.L. Staben. 1999. Conservation Reserve Program effects on soil quality indicators. Journal of Soil and Water Conservation 54(1):439-444.
- Klöppel, H., W. Kördel, and B. Stein. 1997. Herbicide transport by surface runoff and herbicide retention in a filter strip – Rainfall and runoff simulation studies. Chemosphere 35(1-2):129-141.
- Kröger, R., M.M. Holland, M.T. Moore, and C.M. Cooper. 2007. Plant senescence: A mechanism for nutrient release in temperate agricultural wetlands. Environmental Pollution 146(1):114–119.
- Lee, K.H., T.M. Isenhart, and R.C. Schultz. 2003. Sediment and nutrient removal in an established multi-species riparian buffer. Journal of Soil and Water Conservation 58(1):1–8.
- Locke, M.A., S.S. Knight, S. Smith Jr., R.F. Cullum, R.M. Zablotowicz, Y. Yuan, and R.L. Bingner. 2008. Environmental quality research in the Beasley Lake watershed, 1995 to 2007: Succession from conventional to conservation practices. Journal of Soil and Water Conservation 63(6):430–442, doi:10.2489/ jswc.63.6.430.
- Locke, M.A., D.D. Tyler, and L.A. Gaston. 2010. Soil and water conservation in the Mid-South United States: Lessons learned and a look to the future. *In Soil and* Water Conservation Advances in the United States, SSSA Special Publication 60, eds. T.M. Zobeck and W.F Schillinger, 201-236. Madison, WI: Soil Science Society of America.
- Mendez, A., T.A. Dillaha, and S. Mostaghimi. 1999. Sediment and nitrogen transport in grass filter strips. Journal of the American Water Resources Association 35(4):867-875.
- Moore, M.T., R. Kröger, M.A. Locke, R.F. Cullum, R.W. Steinriede Jr., S. Testa III, R.E. Lizotte Jr., C.T. Bryant, and C.M. Cooper. 2010. Nutrient mitigation capacity in Mississippi Delta, USA drainage ditches. Environmental Pollution 158(1):175-184.
- Nannipieri, P., L. Giagnoni, L. Landi, and G. Renella. 2011. Role of phosphatase enzymes in soil. *In* Phosphorus in Action, Soil Biology 26, eds. E. Bünemann, A. Oberson, and E. Frossard, 215–243. Heidelberg, Germany: Springer Berlin.
- Nannipieri, P., E. Kandeler, and P. Ruggiero. 2002. Enzyme activities and microbiological and biochemical processes in soil. *In* Enzymes in the Environment: Activity, Ecology, and Applications, eds. R.G. Burns and R.P. Dick, 1–33. New York, NY: Marcel Dekker, Inc.
- Olander, L.P., and P.M. Vitousek. 2000. Regulation of soil phosphatase and chitinase activity by N and P availability. Biogeochemistry 49(2):175–191.
- Patty, L., B. Real, and J.J. Gril. 1997. The use of grassed buffer strips to remove pesticides, nitrate and soluble phosphorus compounds from runoff water. Pesticide Science 49(3):243-251.

- Purakayastha, T.J., J.L. Smith, and D.R. Huggins. 2009. Microbial biomass and N cycling under native prairie, conservation reserve and no-tillage in Palouse soils. Geoderma 152(3–4):283–289.
- Reungsang, A., T.B. Moorman, and R.S. Kanwar. 2001. Transport and fate of atrazine in Midwestern riparian buffer strips. Journal of the American Water Resources Association 37(6):1681-1692.
- Robinson, C.A., M. Ghaffarzadeh, and R.M. Cruse. 1996. Vegetative filter strip effects on sediment concentration in cropland runoff. Journal of Soil and Water Conservation 51(3):227-230.
- Schnürer, J., and T. Rosswall. 1982. Fluorescein diacetate hydrolysis as a measure of total microbial activity in soil and litter. Applied and Environmental Microbiology 43(6):1256–1261.
- Sinsabaugh, R.L., C.L. Lauber, M.N. Weintraub, B. Ahmed, S.D. Allison, C. Crenshaw, A.R. Contosta, D. Cusack, S. Frey, M.E. Gallo, T.B. Gartner, S.E. Hobbie, K. Holland, B.L. Keeler, J.S. Powers, M. Stursova, C. Takacs-Vesbach, M.P. Waldrop, M.D. Wallenstein, D.R. Zak, and L.H. Zeglin. 2008. Stoichiometry of soil enzyme activity at global scale. Ecology Letters 11(11):1252-1264.
- Sinsabaugh, R.L., and D.L. Moorhead. 1994. Resource allocation to extracellular enzyme production: A model for nitrogen and phosphorus control of litter decomposition. Soil Biology and Biochemistry 26(10):1305-1311.
- Soil Survey Staff. 2012. Published Soil Surveys for Mississippi. USDA Natural Resources Conservation Service (NRCS). http://www.nrcs.usda.gov/wps/portal/nrcs/ surveylist/soils/survey/state/?stateId=MS.
- Staddon, W.J., M.A. Locke, and R.M. Zablotowicz. 2001. Microbiological characteristics of a vegetative buffer strip soil and degradation and sorption of metolachlor. Soil Science Society of America Journal 65(4):1136–1142.
- Stott, D.E., S.S. Andrews, M.A. Liebig, B.J. Wienhold, and D.L. Karlen. 2010. Evaluation of β-glucosidase activity as a soil quality indicator for the Soil Management Assessment Framework. Soil Science Society of America Journal 74(1):107-119.
- Tabatabai, M.A., M. Ekenler, and Z.N. Senwo. 2010. Significance of enzyme activities in soil nitrogen mineralization. Communications in Soil Science and Plant Analysis 41(5):595-605.
- Tilman, D. 1999. Global environmental impacts of agricultural expansion: The need for sustainable and efficient practices. Proceedings of the National Academy of Sciences of the United States of America 96(11):5995-6000.
- Turner, B.L., I.D. McKelvie, and P.M. Haygarth. 2002. Characterisation of water-extractable soil organic phosphorus by phosphatase hydrolysis. Soil Biology and Biochemistry 34(1):27–35.
- Udawatta, R.P., G.S. Henderson, J.R. Jones, and R.D. Hammer. 2006. Runoff and sediment from row-

crop, row-crop with grass strips, pasture, and forest watersheds. Revue des Sciences de l'Eau 19(2):137-149.

- Udawatta, R.P., R.J. Kremer, H.E. Garrett, and S.H. Anderson. 2009. Soil enzyme activities and physical properties in a watershed managed under agroforestry and row-crop systems. Agriculture, Ecosystems and Environment 131(1-2):98-104.
- Zablotowicz, R.M., R.E. Hoagland, WJ. Staddon, and M.A. Locke. 2000. Effects of pH on chemical stability and de-esterification of fenoxaprop-ethyl by purified enzymes, bacterial extracts, and soils. Journal of Agricultural and Food Chemistry 48(10):4711-4716.
- Zablotowicz, R.M., M.A. Locke, and R.J. Smeda. 1998. Degradation of 2,4-D and fluometuron in cover crop residues. Chemosphere 37:87-101.